

Barrowfield Cottage Front Street, Churchill, Winscombe, BS25 5NB



## BARROWFIELD COTTAGE, FRONT STREET, CHURCHILL, WINSCOMBE BS25 5NB

3 bedroom detached cottage with double garage and landscaped rear garden with a paddock in a popular village location convenient for excellent schools and for access to Bristol and beyond

APPROX 2,204 SQ FT ACCOMMODATION AND GARAGING • SUPERB KITCHEN/BREAKFAST/FAMILY ROOM WITH DIRECT GARDEN ACCESS • UTILITY/BOOT ROOM • LARGE BEAMED RECEPTION ROOM WITH OPEN FIREPLACE • SPACIOUS FAMILY/SITTING ROOM TO REAR • LANDSCAPED TERRACED REAR GARDEN WITH GREENHOUSE, ESTABLISHED GRAPEVINES AND ADDITIONAL FIELD – PLOT 0.33 ACRES • CHURCHILL ACADEMY AND SIXTH FORM WITHIN 0.4 MILES • MAINLINE RAILWAY SERVICES WITHIN 4.8 MILES • FROM YATTON • M5 JCT 21 APPROX 6.6 MILES • BRISTOL AIRPORT APPROX 7.2 MILES • BRISTOL CITY CENTRE APPROX

Believed to be 200 years old with later additions, Barrowfield Cottage provides well proportioned family accommodation with a double garage, landscaped rear garden and an additional field beyond, ideal for a vegetable garden, keeping chickens or perhaps a smallholding.

The flexible and spacious downstairs accommodation is entered via a tiled utility lobby/boot room. Fitted with a good range of wooden storage cupboards and room for a washing machine and a tumble dryer, there is also a downstairs cloakroom. The eye is drawn to the large beamed reception room running across the front of the property and also to the spacious kitchen/breakfast/family room to the rear, which incorporates a good range of sage green base units and drawers. Along with a deep butlers sink there is space for a free-standing breakfast bar, a large range cooker with extractor hood, a dishwasher and fridge/freezer. There is also space for a large dining table opposite the large bi-fold doors that provide wonderful light and views of the landscaped garden beyond. To one corner is a door to the rear lobby/boot room area and a back door providing access to the garden. A veranda provides a useful covered area between the rear lobby and the back door of the garage.





Glazed internal doors open from the kitchen into the large sitting room, from which another set of glazed doors open onto the large open plan reception room running across the front of the house. This includes an open fireplace with hearth to one end and a beamed ceiling. There are 2 wide windows overlooking the front, and in the middle is the (generally unused) front door. Open plan carpeted stairs lead up to the bedroom accommodation.

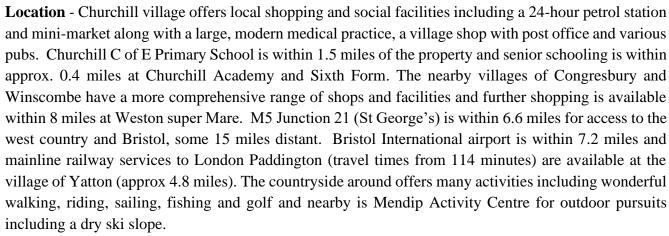
The principal bedroom is a good size with a wall of fitted wooden cupboards and a large ensuite shower room. There are 2 further double bedrooms, one of which has a storage space off that opens onto another small store room housing the boiler. There is a spacious family bathroom including a bath with shower over.

**Outside** – to the left of the cottage there is off street parking for 2 vehicles in addition to the double garage, which incorporates a workshop area to the rear along with good overhead storage, and a rear door opening onto the rear veranda and back garden. To the right side of the property a gate opens onto an enclosed area including a greenhouse, and another gate to the rear leads to a wonderful sheltered outdoor seating/dining area – an ideal place to sit and enjoy the evening sunshine. The professionally landscaped garden running across the back of the property includes paved and gravelled paths and deep enclosed raised beds planted with a range of productive English heritage vines that produce good quantities of juice for wine. Established shrubs and plants give a Mediterranean feel. Steps near the kitchen lead up to a level lawned garden area, and there are further steps near the garage. This section provides another place for outdoor dining, with established border plants and hedge/fence boundaries. Beyond is a field that provides additional space for outdoor activities or perhaps somewhere to keep chickens or for a smallholding.























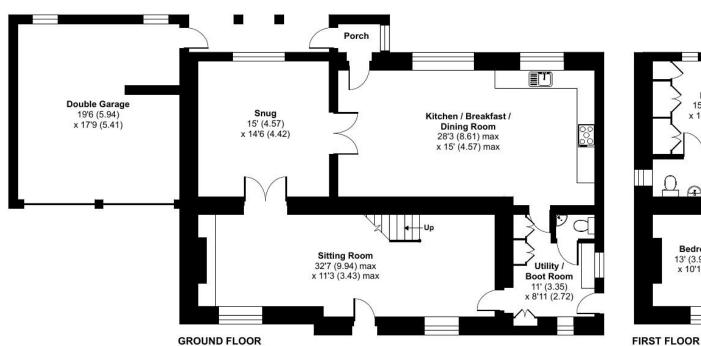
## Front Street, BS25

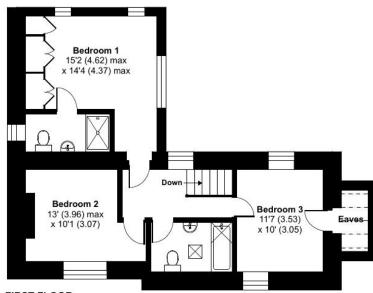
Approximate Area = 1837 sq ft / 170.6 sq m Limited Use Area(s) = 20 sq ft / 1.8 sq m Garage = 347 sq ft / 32.2 sq m Total = 2204 sq ft / 204.7 sq m

For identification only - Not to scale



Denotes restricted head height







Floor plan produced in accordance with RICS Property Measurement Standards incorporating International Property Measurement Standards (IPMS2 Residential). © nichecom 2024. Produced for Robin King LLP. REF: 1109291

**DIRECTIONS** – From our office take the High Street B3133 and continue through the village. After approx. 1 mile turn right onto Brinsea Batch and continue along for approx. 1.6 miles to the end of the road, with Churchill Academy and Sixth Form on the right hand side. Turn left onto Churchill Green and continue along to Front Street, with a hedge running along the left hand side. Barrowfield Cottage is the first property on the left hand side beyond the end of the hedge.

**SERVICES** – All mains services are connected, gas combi boiler **EPC RATING** - D

LOCAL AUTHORITY – North Somerset District Council – Tel 01934 888144 – Band E £2837.92 (2022/23) \* Bandings for properties altered/extended since 1st April 1993 could be subject to review.

**AGENT NOTE** – Further land available subject to separate negotiation.







1 The Cross, Broad Street, Congresbury, North Somerset Tel: 01934 876226 Email: post@robin-king.com Web Address: www.robin-king.com Also at Mayfair Office, Cashel House, 15 Thayer Street, LONDON W1U 3JT and National Homes Network, 67/69 George Street, LONDON, W1U 8LT